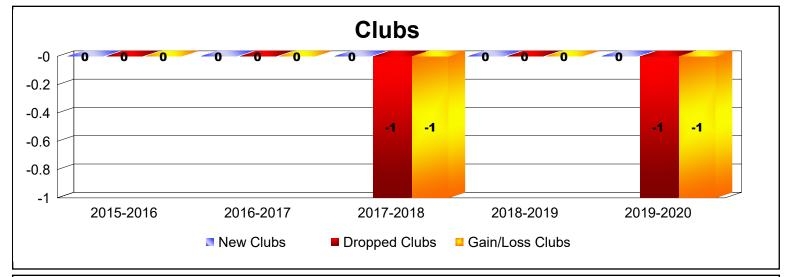
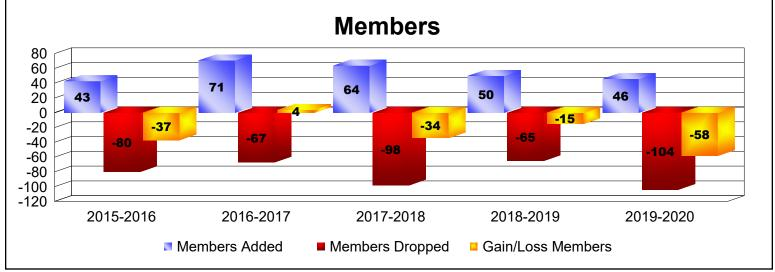
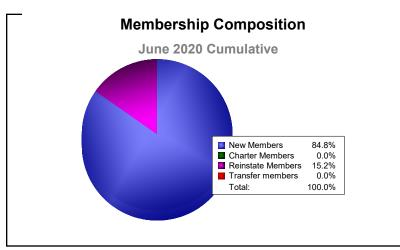
District 38 O

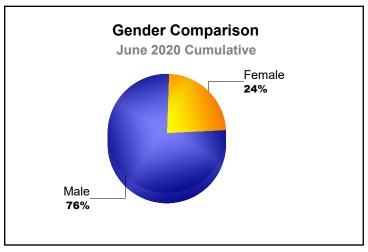
As of June 2020 Cumulative

Year	New Clubs	Dropped Clubs	Gain/ Loss Clubs	New Members	Charter Members	Reinstate Members	Transfer Members	Total Member Added	Total Members Dropped	Gain/ Loss Members
2015-2016	0	0	0	39	0	2	2	43	-80	-37
2016-2017	0	0	0	65	0	0	6	71	-67	4
2017-2018	0	-1	-1	58	0	3	3	64	-98	-34
2018-2019	0	0	0	46	0	2	2	50	-65	-15
2019-2020	0	-1	-1	39	0	7	0	46	-104	-58
Average	0	0	0	49	0	3	3	55	-83	-28









MBR0065 Page 1 of 1 7/7/2020 3:47:33AM